CARBON RIGID, GROWABLE FRAME

Deale	er:	Account #:	RTS:	Phone:	
PO:		Ordered By:	Email:		
Email	l:		SHIP TO INFORMATI	ON	
Mark	For:	User Weight:	Name:	Ship Via:	
ΓiLite	e Sales Rep:		Address:		
ΓiLit	e Information	Promo Code:	City:	Province:	Postal Code:
Ship	Date:	Order #:	Phone:	Fax:	
		TiLite Pilot INCLUDING Growth Kit (Full	, , ,		
	TPFS2	20 Pound Weight Limit. Price includes one-time gro TiLite Pilot OMIT Growth Kit WER ASSIST SYSTEM			
	TPFS2	TiLite Pilot OMIT Growth Kit	ear seat heights less than 13.5", or 20" rear w	heels)	\$4430 \$7989 NCO \$208 \$368 \$110 \$31

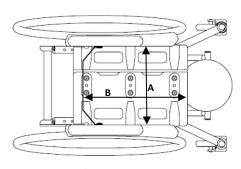
(Color Anodize Package includes: Caster Mount, Caster Fork, and Caster Caps. If no anodize color is selected, the default will be black.)

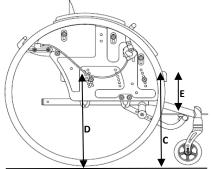
ZANO1 Black
ZAN12 Gold ZAN15 Green ZAN13 Purple ZAN14 Orange ZAN10 Blue ZAN11 Red
NCO

#### FRAME MEASUREMENTS

Effective Sept 2023 (New Items in Red)

FRONT SEAT TO FLOOR HEIGHT, REAR SEAT TO FLOOR HEIGHT, CENTER OF GRAVITY AND SEAT TO FOOTREST Please see the table below for available configuration adjustment ranges. Center of gravity will be set at the factory. See documentation shipped with chair for detailed information on adjustments.





permobil

Permobil.com 2701 West Court Street / Pasco, Washington 99301 Tel 800 736 0925 or Email tilitesales@permobil.com Page 1 of 5

		20" REAR WHEEL	22" REAR WHEEL	24" REAR WHEEL	
SEAT DEPTH	MEASUREMENT:	AVAILABLE RANGE (IN):	AVAILABLE RANGE (IN):	AVAILABLE RANGE (IN):	
	FRONT SEAT HEIGHT	12.5-15	N/A	N/A	-
9"	REAR SEAT HEIGHT	12-13.5	N/A	N/A	
	CENTER OF GRAVITY	0.5-1.5	N/A	N/A	
	FRONT SEAT HEIGHT	12-15	N/A	N/A	
10"	REAR SEAT HEIGHT	12-13.5	N/A	N/A	
	CENTER OF GRAVITY	0.5-2.25	N/A	N/A	
	FRONT SEAT HEIGHT	12-15	13.5-16.5	14-16.5	
11"	REAR SEAT HEIGHT	12-13.5	13-15	13.5-16	-
	CENTER OF GRAVITY	0.5-3	0.5-2.25	0.5-2.25	-
4.6."	FRONT SEAT HEIGHT	12-15	13.5-16	14-16.5	4
12"	REAR SEAT HEIGHT	12-13.5	13-15	13.5-16	4
	CENTER OF GRAVITY	0.5-3.5	0.5-3.25	0.5-3.25	
	FRONT SEAT HEIGHT	N/A	13-16	13.5-16.5	7
13"	REAR SEAT HEIGHT	N/A	13-15	13.5-16	
	CENTER OF GRAVITY	N/A	0.5-3.5	0.5-3.5	
		N1/A	40.40	13.5-16.5	7
14"	FRONT SEAT HEIGHT	<u> </u>	<u>13-16</u> 13-15	13.5-16.5	-
14	REAR SEAT HEIGHT CENTER OF GRAVITY	 N/A	0.5-3.5	0.5-3.5	_
	CENTER OF GRAVITY	11/7	0.0-0.0	0.0-0.0	
	FRONT SEAT HEIGHT	N/A	13-16	13.5-16.5	7
15"	REAR SEAT HEIGHT	N/A	13-15	13.5-15.5	
	CENTER OF GRAVITY	N/A	1.5-3.5	1.5-3.5	
SEAT					selected width is between 8" and 12". Th
SEAT 13" wi SEAT	WIDTH A Measure insi dth will grow a maximun TPSW1	n of 1", and the 14" w ' □ 10" □ 11" □ eat depth can be gro □ 11"-15"	idth will not grow any v 12" □ 13" □ 14" wn within the selected	wider. Refer to chart range. rt cushion.	for seat depth availability.
SEAT 13" wi SEAT SEAT	WIDTH A Measure insidth will grow a maximun         TPSW1       8"       9"         DEPTH RANGE: The s       9"-12"         DEPTH B Measure fro         TPSD1       9"       10"	n of 1", and the 14" w eat depth can be gro 11"-15" m front of seat pan t 3" 11" 12"	idth will not grow any 12" □ 13" □ 14" wn within the selected o front of back suppo 0 13" □ 14" □ 15"	wider. Refer to chart range. rt cushion.	for seat depth availability.
SEAT 13" wi SEAT SEAT	WIDTH A Measure insidth will grow a maximun         TPSW1       8"       9"         DEPTH RANGE: The s       9"-12"         DEPTH B Measure fro       7PSD1       9"       10         T SEAT HEIGHT CMeasure       9"       10	n of 1", and the 14" w a = 10" = 11" = eat depth can be gro = 11"-15" m front of seat pan t 3" = 11" = 12" = sure from the floor to	idth will not grow any v 12" □ 13" □ 14" wn within the selected o front of back suppo 0 13" □ 14" □ 15" o the top edge of the	vider. Refer to chart range. ort cushion. front of the seat par	for seat depth availability.
SEAT 13" wi SEAT SEAT FRON	WIDTH A Measure insidth will grow a maximun         TPSW1       8"       9"         DEPTH RANGE: The s       9"-12"         DEPTH B Measure fro         TPSD1       9"       10         TSD1       9"       10         TSEAT HEIGHT CMea       TPFSH1       12"       11	n of 1", and the 14" w a = 10" 11" = eat depth can be gro 11"-15" m front of seat pan t " = 11" 12" = sure from the floor to 125" 13" 13.5"	idth will not grow any v 12" 13" 14" wn within the selected o front of back suppo 13" 14" 15" o the top edge of the 14" 14.5" 1	vider. Refer to chart range. rt cushion. front of the seat par 15"	for seat depth availability. 
SEAT 13" wi SEAT SEAT FRON REAR	WIDTH A Measure insidth will grow a maximum         TPSW1       8"       9"         DEPTH RANGE: The s       9"-12"         DEPTH B Measure fro         TPSD1       9"       10"         T SEAT HEIGHT C Meas         TPFSH1       12"       1         SEAT HEIGHT D Meas       rt pad and the seat pan	n of 1", and the 14" w and the 14" w and the 10" $\Box$ 11" $\Box$ eat depth can be gro $\Box$ 11"-15" m front of seat pan t of $\Box$ 11" $\Box$ 12" $\Box$ sure from the floor to 12.5" $\Box$ 13" $\Box$ 13.5" ure from the floor to $\Box$ Adjustable in 0.5" i	idth will not grow any y 12" 13" 14" wn within the selected o front of back suppor 13" 14" 15" o the top edge of the 14" 14.5" 1 the top edge of the o increments.	vider. Refer to chart range. ort cushion. front of the seat par 15"	for seat depth availability.
SEAT 13" wi SEAT SEAT FRON REAR suppo	WIDTH A Measure insidth will grow a maximum         TPSW1       8"       9"         DEPTH RANGE: The s       9"-12"         DEPTH B Measure fro       9"       10         TPSD1       9"       10         TSEAT HEIGHT C Meas       12"       1         SEAT HEIGHT D Meas       12"       1         TPRSH1       12"       1         REST TYPE       TPFTR3       Angle A	h of 1", and the 14" w h of 1", and the 14" w h of 10" $\Box$ 11" $\Box$ h eat depth can be gro $\Box$ 11"-15" m front of seat pan t 11" $\Box$ 12" $\Box$ sure from the floor to $\Box$ Adjustable in 0.5" in 12.5" $\Box$ 13" $\Box$ 13.5" djustable Footrest	idth will not grow any v 12" 13" 14" wn within the selected o front of back suppor 13" 14" 15" o the top edge of the 14" 14.5" 1 the top edge of the c increments. 14" 14.5" 1	wider. Refer to chart range. front of the seat par 15"	for seat depth availability. Adjustable in 0.5" increments. 16.5" tintersection of the front of the back
SEAT 13" wi SEAT SEAT FRON REAR suppo FOOT SEAT measu	WIDTH A Measure insidth will grow a maximum TPSW1	h of 1", and the 14" w h of 1", and the 14" w h of 1" $\Box$ 10" $\Box$ 11" $\Box$ eat depth can be gro $\Box$ 11" $\Box$ 15" m front of seat pan t 3" $\Box$ 11" $\Box$ 12" $\Box$ sure from the floor to 12.5" $\Box$ 13" $\Box$ 13.5" ure from the floor to Adjustable Footrest k Depth and Angle A sure from the top of t st 2" less than front s 5" $\Box$ 4" $\Box$ 4.5" $\Box$	idth will not grow any y 12" 13" 14" wn within the selected o front of back suppor 13" 14" 15" o the top edge of the 14" 14.5" 1 the top edge of the of increments. 14" 14.5" 1 the top edge of the of increments. 15" 15" 16" 10" 10" 10" 10" 10" 10" 10" 10" 10" 10	wider. Refer to chart range. Trange. front of the seat par 15" $\Box$ 15.5" $\Box$ 16" if the seat pan at the 15" $\Box$ 15.5" $\Box$ 16" <i>t available on 8", 9" or 1</i> both of the seat pan. I both of	for seat depth availability. Adjustable in 0.5" increments. 16.5" intersection of the front of the back 16.5"

Back support length: 10" 12" □ 14\_\_\_\_\_\$**760** TPSB5 Acta-Embrace (Available on 10" to 14" seat widths) Back support length: □ 10" □ 12" □ 14"\_\_\_\_\_\$840 Comfort Back Options: TPCHD1 Cover Fabric: Comfort-Tek Stretch-Air\_\_\_\_\_NCO TPFAB1 TPLAT1 Mounting Location: Left Right

### SEAT BACK TYPE Measure from top of back support to seat pan. Back support shell height is 9.5" with scapular cutouts.

TPSB1 □ Standard Non-Folding Adjustable-Height Rigid Back with Pad (11" to 13" height range)\_\_\_\_\_\_STD

e Sept 2023 <mark>(New It</mark> e	ems in Red) CARBON RIGID, GROWABLE FRAME	Pa
TPSB2	Contoured Non-Folding Adjustable-Height Rigid Back with Pad (11" to 13" height range.	NCO
TPSB3	Aluminum Canes for Aftermarket back support, no Pad (Not available with height adjustable fenders.)	NCO
HEAD SUPPORT used with the TiLite k	(The Comfort head support is WC-20 certified on the Acta-Back and Acta-Embrace. The head support is WC-19 certified when	
TPHDR1 C	omfort BodiLink head support with GlideWear cover (Uses piano taper midline hardware. Available on Acta-Back, Acta- TiLite rigid back supports)	\$629
	Width: 🖸 6" 🗖 8"	
	(Height adjustable range is 33" - 40" as measured from the floor with 24" (540) wheels.)	
TPSB6 TPSB7	<ul> <li>Bolt-On Height-Adjustable Removable Single Push Handle</li> <li>Bolt-On Height-Adjustable Removable Dual Push Handles</li> </ul>	\$252 \$312
CAMBER / CAME	BER TUBES (Aluminum Camber tube standard. Anodize color will match selection above.)	
	□ 2°(Minimum 1.5" rear wheel spacing) □ 4°(Minimum 1.25" rear wheel spacing) □ 6°(Minimum 1" rear wheel spacing) □ 8° □ 12°	STD
REAR WHEEL SP	ACING Measure from outside of side panel to inside of rear tire at top of wheel. (Not all rear wheel spacing is	
available with all acce	nssories.)	eto
TPRWS1	□ 0.75" □ 1" □ 1.25" □ 1.5" □ 1.75" □ 2" □ Adjustable Rear Wheel Spacing Camber Plugs	
TPCBR9	□ Adjustable Real Wheel Spacing Camber Hugs. □Additional Spacers to Increase Rear Wheel Spacing.	
	(TiLite Standard Fork style will be provided.)	
TPFW14 TPFW3	□ 4" X 0.75" Plastic Wheel w/Poly Tire. □ 4" X 0.75" Light-Up Micro-Caster.	51D ¢99
TPFW3	□ 4" X 1.5" LiteSpeed Plastic Wheel w/Soft Roll Tire	\$00 \$104
TPFW27	□ 4" X 1.5" LiteSpeed Billet Aluminum Wheel w/Soft Roll Tire ( <i>Black Hub Only</i> )	\$208
	ATION OPTIONS	<b>4</b> 200
REAR WHEELS		
TPRW14	TiLite SHADOW™	STD
	□ 20"(451) Only available with seat depth range 9"-12".	
	<ul> <li>□ 22"(501) Only available with seat depth range 11"-15".</li> <li>□ 24"(540) Only available with seat depth range 11"-15".</li> </ul>	
TPRW7	Spinergy SPOX Black Red Blue White Orange Pink Purple Green (Orange, Pink, Purple	
	And Green only available in 20" size.)	\$983
	□ 20"(451) - Std. Hub	φ303
	$\square$ 22"(501) - Std. Hub Only available with seat depth range 11"-15".	
	□ 24"(540) - Std. Hub Only available with seat depth range 11"-15".	
TPRW8	Spinergy LX  Black  Red  Blue  White  Bright Orange  Flamingo Pink  Purple  Green	\$1153
	□ 22"(501) - Std. Hub Only available with seat depth range 11"-15".	
	□ 24"(540) - Std. Hub Only available with seat depth range 11"-15".	
TPRW9	Spinergy Design Lab LX Wheels (If same color is selected, anodized hubs and rims match color anodized package on page 1.	
	Available with black spokes only.)	¢4000
		<b>\$1920</b>
	□ 22"(501) - Std. Hub	
	□ 24"(540) - Std. Hub □ 25"/(550) Std. Hub (Pequires 15" minimum Sect Denth B.)	
	<ul> <li>25"(559) - Std. Hub (Requires 15" minimum Seat Depth B.)</li> <li>26"(590) - Std. Hub (Requires 15" minimum Seat Depth B.)</li> </ul>	
TPRW16	Spinergy® Carbon Blade with 2x2 Twill Weave Carbon Fiber (Not available with Heavy Duty Frame.)	\$1682
1110010	$\Box$ 24"(540)	¢1002
	□ 25"(559) (Requires 15" minimum Seat Depth B.)	
TPRW17	X-Core Mag (Not available with Short Tabs, Quad Release Axles, or Omit Handrims Option.)	
TPRW17	□ 20"(451) Only available with seat depth range 9"-12	\$116 \$121
		\$116 \$121
AXLES	<ul> <li>20"(451) Only available with seat depth range 9"-12.</li> <li>22"(501) 24"(540) Only available with seat depth range 11"-15".</li> </ul>	\$121
AXLES TPAXL1	<ul> <li>20"(451) Only available with seat depth range 9"-12.</li> <li>22"(501) 24"(540) Only available with seat depth range 11"-15".</li> <li>Stainless Quick Release.</li> </ul>	\$121 STD
AXLES TPAXL1 TPAXL3	<ul> <li>20"(451) Only available with seat depth range 9"-12.</li> <li>22"(501) 24"(540) Only available with seat depth range 11"-15".</li> <li>Stainless Quick Release.</li> <li>Quad Release (Not available with Mag Rear Wheels.).</li> </ul>	\$121 STD
AXLES TPAXL1 TPAXL3 PNEUMATIC REA	<ul> <li>20"(451) Only available with seat depth range 9"-12.</li> <li>22"(501) 24"(540) Only available with seat depth range 11"-15".</li> <li>Stainless Quick Release.</li> <li>Quad Release (Not available with Mag Rear Wheels.).</li> <li>R TIRES</li> </ul>	\$121 STD \$187
AXLES TPAXL1 TPAXL3 PNEUMATIC REA TPRTR1	<ul> <li>20"(451) Only available with seat depth range 9"-12.</li> <li>22"(501) 24"(540) Only available with seat depth range 11"-15".</li> <li>Stainless Quick Release.</li> <li>Quad Release (Not available with Mag Rear Wheels.).</li> <li><b>R TIRES</b></li> <li>Treaded Treaded 22"(501), 24"(540), and 26"(590).</li> </ul>	\$121 STD \$187 STD
AXLES TPAXL1 TPAXL3 PNEUMATIC REA TPRTR1 TPRTR2	<ul> <li>20"(451) Only available with seat depth range 9"-12.</li> <li>22"(501) 24"(540) Only available with seat depth range 11"-15".</li> <li>Stainless Quick Release.</li> <li>Quad Release (Not available with Mag Rear Wheels.).</li> <li>R TIRES</li> <li>Treaded Treaded 22"(501), 24"(540), and 26"(590).</li> <li>Airless Inserts.</li> </ul>	\$121 STD \$187 STD \$99
AXLES TPAXL1 TPAXL3 PNEUMATIC REA TPRTR1	<ul> <li>20"(451) Only available with seat depth range 9"-12.</li> <li>22"(501) 24"(540) Only available with seat depth range 11"-15".</li> <li>Stainless Quick Release.</li> <li>Quad Release (Not available with Mag Rear Wheels.).</li> <li><b>R TIRES</b></li> <li>Treaded Treaded 22"(501), 24"(540), and 26"(590).</li> </ul>	\$121 STD \$187 STD \$99 STD

### HANDRIMS

TPRIM1	Aluminum – Silver Anodized	STD
	🗆 Aluminum – Black Anodized	
	al-Fit®LT (Reduced Weight, Smaller Profile) (Not available with 20"(451) Rear Wheels.)	

ffective Sept 2023 (New Ite	ems in Red) CARBON RIGID, GROWABLE FRAME	Page 4 of 5
TPRIM17	Standard Grip (Not available with Short Tabs or Spinergy Carbon Blade Rear Wheels.)	\$546
TPRIM18	□ Super Grip (Not available with Short Tabs or Spinergy Carbon Blade Rear Wheels.)	\$585
TPRIM19	Without Thumb Grip Without Thumb Grip	\$503
TPRIM11	□ The Surge LT (All-In-One Oval with Gription <sup>™</sup> Strip, Smaller Profile) (Not available with 20"(451) Rear Wheels.)	\$514
TPRIM20	Q-Grip (Exclusive High-Friction, Anti-Slip Coating) (Not available with 20"(451) Rear Wheels.)	\$410
Additional I	Handrim Options	
TPRIM5	Plastic Coated – Black (Not available with Mag Rear Wheels.)	<u>\$175</u>
TPRIM22	Omit Handrims	NCO
Tab Length		
TPRIM7		STD
TPRIM8	□ Short Tabs (Not available with Mag Rear Wheels or The Natural-Fit <sup>®</sup> Handrims with Thumb Grip.)	\$39
WHEEL LOCKS		
TPWLK30	NEW! Compact Push to Lock (Redesigned with more clamping force)	.NCO
TPWLK31	NEW! Compact Pull to Lock (Redesigned with more clamping force).	.NCO
	Mounting Location:	
	Standard Location F  Forward Mount Location G (Mounted on forward front of side panel.)	F
SOLID SEAT PAN		: .
TPSP1	Solid Seat Pan (Required Option) \$214	
SEAT CUSHION		
TPCSH2	Comfort Curve Cushion (Stretch-Air cover.) \$150	
TPCSH23	□ Comfort Acta-Embrace <sup>™</sup> Comfort-Tek Zero Elevation, Cushion \$522	G
SCSH11	ROHO Single Compartment Low Profile	
303111	A KONO Single Compartment Low Prome	901
USTOM CONFIGURA	TION OPTIONS	11 24
OHO OPTIONS: (Made to	order SEAT DEPTH (B)	

## **CUSTOM CONFIGURATION OPTIONS**

ROHO OPTIONS: (Made to order	SEAT DEPTH (B)						
options have a 2-3 week lead time)	10"	11"	12"	13"	14"	15"	]
	8"	Made to Order	Made to Order				
	9"	Made to Order	Made to Order				
	10"	Made to Order	Made to Order				
SEAT WIDTH (A)	11"	Made to Order	Stocked	Stocked	Stocked	Made to Order	Made to Order
	12"	Made to Order	Stocked	Stocked	Stocked	Made to Order	Made to Order
	13"	Made to Order	Made to Order	Made to Order	Stocked	Stocked	Stocked
	14"	Made to Order	Made to Order	Made to Order	Stocked	Stocked	Stocked

Т	PSDG30	Side guards required) □ Built in Side Guard with Height Adjustable Fender <i>(Not available with 20" rear wheels, .)</i> □ Built in Side Guard WITHOUT Fender	
Т	PARM2	ests attach to built in Side Guards.) □ Height Adjustable Desk Arm w/ 10" Pad (Works with Fendered Side Guard Attachment Option.) □ Height Adjustable Armrest	\$471 <u>STD</u>
-	BODY PO PUBP1	SITIONING ☐ Bodypoint <sup>®</sup> PivotFit <sup>™</sup> Dynamic shoulder harness with cam buckle mounts, rear-pull ☐ Extra Small ☐ Small	\$296
Т	PUBP2	□ Bodypoint® Monoflex™ chest support □ Extra Small □ Small	\$284
	POSITION PBLT1	VING BELTS □ Velcro Adjustable, black nylon webbing seat belt	\$77
-	PBLT8		\$219
-	PBLT30	□ Bodypoint® 1" wide two-point padded hip belt with swivel buckle	•
Т	PBLT16	□ Bodypoint® 1" wide Evoflex® belt with small push-button buckle	
I OWFR		DSITIONING	
	PCLF15		\$318
ANTI-TI	PS		
Т	PTIP1		\$219
Т	PTIP7	□ Single Anti-tip	\$175
BACKP	ACK	Mounting Location: CR Right Side CR Left Side	

CARBON RIGID, GROWABLE FRAME


TPBCK3	Black Permobil Backpack	<u>\$104 </u>
SPOKE GUARDS		
ACCESSORIES TPGS1 TPCH1	□ GRIP Solutions Lap Board ( <i>Lap board dimensions are 11" X 14"</i> ). □ Crutch Holder.	

### GENERAL

Permobil manufactures TiLite manual wheelchairs in a wide variety of configurations to meet the varied needs of wheelchair users. The final selection of a particular model, its options and accessories, and its measurements rests solely with the wheelchair user and advising healthcare professional. These wheelchairs must be fitted by a qualified healthcare professional.

Get the latest order forms at permobilus.com. Prices, standard features, options and accessories are subject to change without notice. All rights reserved. Trademarks are identified by symbols<sup>™</sup> and <sup>®</sup>. TiLite, TiFit, the TiLite logo, Ti, the Ti logo, and TiShaft are registered trademarks of TiSport, LLC and are licensed to Permobil. Permobil<sup>®</sup> is a registered trademark of Permobil. Adobe<sup>®</sup>, Acrobat<sup>®</sup>, Acrobat Professional<sup>®</sup> and Reader<sup>®</sup> are registered trademarks of Adobe Systems Inc. Bodypoint<sup>®</sup> is a registered trademark of Bodypoint Inc. Kenda<sup>®</sup> is a registered trademark of Kenda Rubber Industrial Co. Ltd. ROHO<sup>®</sup>, AGILITY<sup>®</sup>, Low Profile<sup>®</sup> and Quadtro Select<sup>®</sup> are registered trademarks of ROHO Inc. Schwalbe<sup>®</sup> is a registered trademark of Bohle GmbH. The Natural-Fit<sup>®</sup> and Out-Front<sup>®</sup> are registered trademarks of Three Rivers Holdings, LLC. The ACTA-BACK<sup>®</sup>, ACTA-EMBRACE<sup>™</sup>, COMFORT-TEK<sup>™</sup>, COMPASS<sup>®</sup>, CURVE<sup>®</sup>, ELEMENTS<sup>®</sup>, and STRETCH AIR<sup>™</sup> are registered trademarks of THE COMFORT COMPANY<sup>®</sup> and are licensed to Permobil. Q'Straint<sup>®</sup> is a registered trademark of Q'Straint Inc.

#### NOTES



If you are using Adobe Acrobat, this order form may be converted into a quote request or into an order by clicking one of the buttons (this feature is available exclusively to Permobil dealers and distributors). A Quote or an Order Confirmation will be sent to you within 24 hours.

**ORDER THIS CHAIR**